

### Read and enjoy the poem






I know a curious little boy,
Who is always asking "Why?"
Why this, why that, why then, why now?
Why not, why by-the-by?


He wants to know why wood should swim,
Why lead and marble sink,
Why sun should shine and wind should blow
And why we eat and drink.

He wants to know what makes the clouds And why they cross the sky, Why sinks the sun behind the hills And why the flowers die.

Some of these why's are not too hard
To answer if you'll try;
Others no one ever yet
Has found the reason why.









### Reading is fun

- 1. Name a few things that sink.
- 2. List three questions that the little boy asks.
  - (a) \_\_\_\_\_
  - (b) \_\_\_\_\_
  - (c) \_\_\_\_\_
- 3. What sort of a boy is described in the poem?
  - (a) sad
- (b) curious
- (c) brave



# Let's talk

Ram is a curious little boy. He is always asking questions. One day he came home and asked his grandfather questions like –

- 1. Why can't we look at the sun during a solar eclipse?
- 2. Why can't we touch the sun?
- 3. Why can't we go out to play in the dark?

Discuss these questions with your teacher and class. Do you know the answers?



## Word building

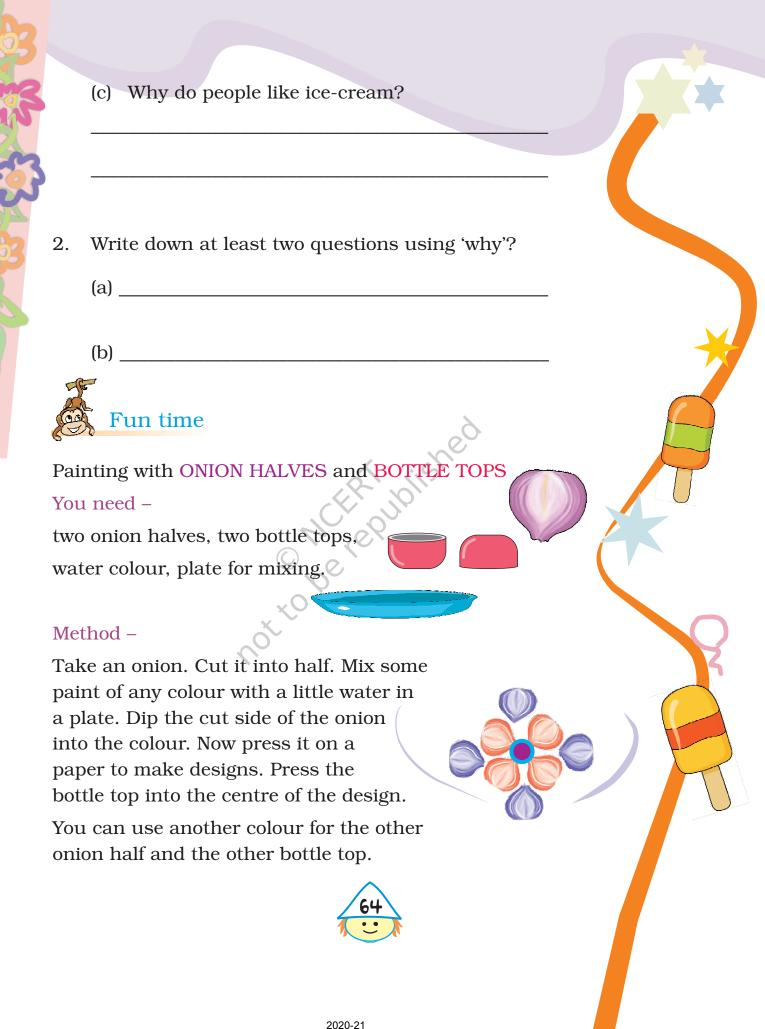
1. Fill in the blanks with words from the poem which rhyme with the coloured words in the sentences –

Why is the \_\_\_\_\_ so high?

Do you know the colour of \_\_\_\_\_?



2.	Have you found who made the?  Put the glass in the sink after you finish your  The spellings of these words are jumbled. Put them	 right
	and make sentences of your own –	
	wokn know	-
	wism	-
	dael	-
	blarme	-
	llihs	-
	Let's write  Discuss and write –	
1.	Discuss and write –	
	(a) Why do cats and dogs fight?	
		Carry
	(b) Why do we walk across the road, not run?	
	63	



### The Man in an Onion Bed

I met a man in an onion bed.

He was crying so hard his eyes were red.

And the tears rolled off the end of his nose
As he ate his way down the onion rows.

He ate and he cried, but for all his tears
He sang, "Sweet onions, oh my dears!

I love you, I do and you love me,
But you make me as sad as a man can be."




– John Ciard



One day, Alice was lying under a tree listening to her sister reading a story.

Suddenly, she saw a white rabbit scamper by. He had pink eyes and was wearing a blue coat. He took out a big watch from his waistcoat pocket and as he hurried away, he said, "Oh dear, I will be too late!"



The rabbit started running and Alice followed the rabbit. The rabbit suddenly popped down a large rabbit hole. Alice jumped into the rabbit hole too! The rabbit went down and down and down and down into the rabbit hole.

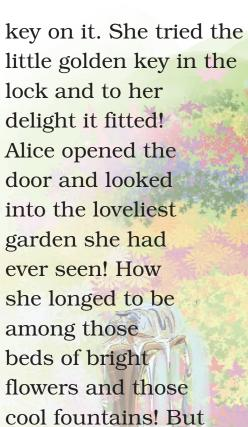
Alice said aloud, "Where am I? How many miles down have I fallen? I must be getting somewhere near the centre of the earth." She wondered, "Will I slip through the earth to the other side?"

Thump! Alice landed on a pile of dry leaves.
She looked around quickly and suddenly saw the white rabbit again. It disappeared saying, "Oh, my ears and whiskers! How late it's getting!"

Alice stood up and saw a small door about fifteen inches high. It was too small for her to go through.

She saw a glass table with a golden







she could not even get her head through the doorway.

"Oh! How I wish, I could become smaller!" she exclaimed loudly.

– Adapted from Alice in Wonderland by Lewis Carroll

### New words


scamper, hurried, popped, disappeared, whiskers



- 1. While listening to the story, what did Alice see?
- 2. What was different about the rabbit that Alice saw?



- 3. Where did the rabbit go?
- 4. How did Alice reach Wonderland?
- 5. What strange things did Alice see?
- 6. Describe in your own words the garden that Alice saw.
- 7. Draw the garden of your dreams.

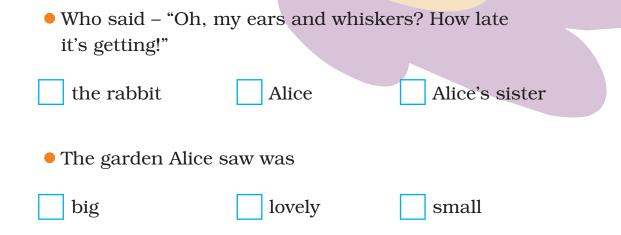


- 8. Tick  $(\checkmark)$  the correct answer.
  - The rabbit had
  - white eyes
- big eyes
- pink eyes
- Who was burning with curiosity?
- Alice

- the rabbit
- children
- Who fell down and down and down?
- Alice

- a mouse
- the rabbit







## Let's talk

- 1. Describe some of the sounds you hear at night.
- 2. Imagine you are Alice and your partner is a rabbit. What would you do?
- 3. What do you think Alice saw in the garden?
- 4. How could Alice have got into the garden?



### Let's write

- 1. Find one word from the story that means
- (a) to walk fast h \_\_\_\_\_.
- (b) to think
- W \_\_\_\_\_.

- (c) happy d\_\_\_\_
  - d \_\_\_\_\_.

q \_\_\_\_\_.

- (d) to be seen nowhere
- d \_\_\_\_\_.

(f) move fast

(e) at once

- s \_\_\_\_\_.
- (g) to be inquisitive c \_\_\_\_\_.



2. Give another word for the ones given below with similar meanings and make sentences. Now write the opposites of these describing words and make sentences with them –

	Opposite	Sentence		
lovely				
talkir	ng			
listen	ning			
see				
centr	re			
		a journey to the centre of the you will see? What would you feel?		
_				
_	- Raise			
_		Chopp		
n ti	number of things. Re-arrai	abbit because she wants to know a nge the words to make the questions and put a question mark (?).		
(b)	going he is where			
(c)	read he can time the			
(d)	hurry is in a why he			



### THEMES Curiosity and wonder



Poem: Why?
Story: Alice in Wonderland

Curiosity and wonder Developing creativity

This Unit builds up a sense of imagination, curiosity, wonder and creativity, self-expression, courage and spontaneity.

### Warm up

Initiating a class warm up time with children playing a game/exercising around, pose as if you are a statue showing different expressions – **smile**, **share**, **think**, **imagine**, **wait**...

#### Reading time

Along with the text, children can be encouraged to read/enact 'Alice in Wonderland' and other fairy tales. Through the use of words the child can let his friends see the wonderful stories and poems he invents in his mind.

#### Sharing time

Talk about curiosity with children. Ask them questions related to what they are curious about or interested in. Where do they experience most things?

Answer the various questions that they would like to ask.

Tell them other stories related to curious things in the world. Tell them to read the newspapers and talk about important events. In what areas do they get their best ideas?

#### Creative time

An environment that is laced with the child's freedom to express how he thinks the world is can be encouraged by any medium that she/he chooses, e.g., through **role play**, (e.g. What do you want to be? Why?) **Aesthetics** (e.g., creating rhymes, music, art, craft...).

#### Language corner

Use of dictionary in the classroom is very important. It will encourage the students to increase their vocabulary and understand different words. The teacher can use the mother tongue to explain difficult words and ask them to make sentences of their own.

#### Environment

**Vermiculture** is a simple, efficient and environment friendly technique to decompose organic waste into valuable organic manure. Help from the local school gardener can be taken.

